

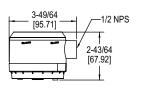


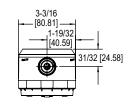


3% and 5% Models, Optional BACnet or Modbus® Communication Protocols



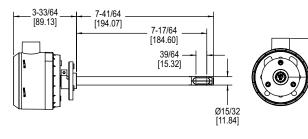






2-5/32

[54.82]





The Series AVUL Air Velocity Transmitters quickly and accurately measures air velocity or volumetric flow in imperial or metric units. Simultaneous current and voltage outputs on all models provide universal inputs to monitoring equipment while the output range, units, and 0 to 5/10 VDC output can be configured via local DIP switches. The optional integral display, or the portable remote display tool, provide a convenient way to locally monitor process values and configure the unit.

Models are available in 3% and 5% accuracy models to suit a variety of needs, and the optional BACnet MS/TP or Modbus® RTU/ASCII communication protocol allows units to be daisy-chained while providing access to all of the velocity and flow data, as well as additional information such as air temperature.

FEATURES/BENEFITS

- Sensing elements have been coated with an engineered conformal coating to ensure durability and longevity
- · Field selectable ranges can be quickly configured without power to the unit

APPLICATIONS

- · VAV systems
- · Building ducts

MODEL CHART							
Example	AVUL	-3	D	A1	-LCD	AVUL-3DA1-LCD	
Model	AVUL					Air velocity transmitter	
Accuracy		5				±(0.2 m/s + 5% of reading)	
						@ standard conditions	
		3				±(0.2 m/s + 3% of reading)	
						@ standard conditions	
Mounting			D			Duct mount	
Output				A1		Analog universal (0-5 VDC, 0-10 VDC,	
						4-20 mA)	
				B1		Analog + BACnet MS/TP	
				M1		Analog + Modbus® RTU/ASCII	
Options					LCD	LCD display	
					FC	Factory calibration certificate	
					NIST	NIST certificate	
					GLD	Electrical cable gland	
					SF	Silicone Free	

SPECIFICATIONS

Service: Clean air and non-combustible, compatible gases.

Wetted Materials: Consult factory.

Range: 1000, 2000, 3000, 4000 FPM (5, 10, 15, 20 m/s); Field selectable. Accuracy: ±(5% of reading + 0.2 m/s) or ±(3% of reading + 0.2 m/s) @ standard

conditions, depending on model.

Temperature Limits: 32 to 122°F (0 to 50°C). Power Requirements: 24 VDC ±20% or 24 VAC ±20%. Humidity Limits: 5 to 95% RH, non-condensing. Output Signals: 4-20 mA, 0-5 VDC, 0-10 VDC.

Response Time (90%): 10 s, typical.

Zero and Span Adjustments: Digital push-buttons.

Output Load Resistance: Current output: 0 to 1100 Ω max.; Voltage output:

Minimum load resistance 1 k Ω . Current Consumption: 60 mA max. Display (optional): 5 digit LCD.

Electrical Connections (Analog): Power and output: four wire removable

European style terminal block for 16 to 26 AWG.

Communication (optional): Connections: BACnet MS/TP or Modbus® RTU/ASCII: three wire removable European style terminal block for 16 to 26 AWG; Supported

baud rates: 9600, 19200, 38400, 57600, 76800, 115200.

Device Load: 1/8th unit load.

Electrical Entry: 1/2" NPS thread. Accessory (A-151): Cable gland for 5 to 10 mm

diameter cable.

Enclosure Rating: NEMA 4X (IP66).

Mounting Orientation: Flow direction must be parallel to the sensor tip.

Weight: 6.0 oz (160 g). Agency Approval: BTL, CE.

ACCESSORIES					
Model	Description				
A-151	Cable gland for 5 to 10 mm diameter cable				
A-435-A	Remote display tool				
A-AVUL-LCD	Field upgradeable display				
A-AVUL-MTG	Replacement mounting flange				
SCD-PS	100-240 VAC/VDC to 24 VDC power supply				